RELATIONSHIP: SELF-ESTEEM - ACADEMIC ACHIEVEMENT - ARTISTIC ACHIEVEMENT OF MUSIC STUDENTS AFTER THE PANDEMIC YEARS

Daciana LUPU, Ph.D., Transilvania University of Brasov, Romania dacianalupu@unitby.ro

Abstract: The research aimed to investigate the relationship between the self-esteem of music students and their academic and artistic performance in both, the pre-pandemic period of Covid-19 and post-pandemic (N - 72 subjects and 78 subjects). Thus, in the year 2019, between self- esteem and academic results there is a positive correlation with a mean value of, r- .560 with p-0.01, and in the year 2022 there is a positive but, significant correlation with a much lower value, r- .261 with p-0.05. The same decrease was seen in the correlation between self-esteem and artistic achievement. This in 2019 had an average value of r- .567** with p-0.01 and in 2022, the correlation becomes insignificant with a value of r-.136. Between academic and artistic outcomes, in the year 2019 there is a positive correlation with a mean value of, .583** with p-0.01. In the year 2022, the correlation remains positive but with a reduced to half value, .258 with p-0.05. We can affirm that the Covid-19 pandemic was a factor that hindered the artistic development of the Music Faculty students.

Key words: *self-esteem, academic results, artistic (musical) results, students Faculty of Music*

1.Introduction: is self-esteem important?

Self-esteem is a multidimensional and hierarchical psychological construct (Rentzsch, Wenzler, Schütz, 2016)that refers to a person's evaluation of his or her personal worth (Rosenberg, 1965). Self-esteem is related to similar notions such as merit, self worth and includes all of an individual's beliefs about him- or herself (Madsen, 2014). The best known form is global self-esteem: general, consciously accessible self-evaluation (Hepper, 2016), which refers to self-competence (Tafarodi, Swann, 2001). Most people have relatively high self-esteem, although levels vary throughout life and depend on experiences of interpersonal

acceptance. There are cultural (European-Canadian versus Asian-Canadian) and gender differences in the importance of self-esteem (Vaughan-Johnston, Jacobson, 2021).

Self-esteem is associated with important life outcomes such as: psychological adjustment, academic success, physical health and human relationships well-being. However, the extent to which self-esteem determines these outcomes remains controversial (Crocker, 2001; Jordan, Zeigler-Hill, Cameron, 2015).

1. Background

The importance of high self-esteem is frequently a debated topic in academic and public community, and the belief that self-esteem leads to good outcomes has been introduced as an individual impact difference variable (Vaughan-Johnston and Jacobson, 2021). Other researchers have demonstrated that academic self-actualization is both a cause and an effect of self-esteem (Marsh and Craven, 2006; Trautwein, et. al., 2006). Results from other studies have revealed a positive and significant relationship between self-esteem and academic achievement among students (Ghasemzadeh, et. al., 2012; Okoye and Onokpaunu, 2020) or claimed that self-esteem is a predictor of academic achievement (Pullmann and Allik, 2008; Moyano, Quílez-Robres, Pascual, 2020). The relationship between self-esteem and academic achievement of young adolescents in two Western cultural contexts was investigated: United States and England. Forboth samples, quantitative results demonstrated that decreases in self-esteem were related to multiple indicators of academic achievement in the following year. While country differences occur by the end of the school year, mathematics appears to have a consistent relationship withself-esteem in both country contexts (Zoller Booth & Gerard, 2011). On academic achievement, Erdinçn and Murat (2017) appreciated that academic performance has direct and interactive effects on self-esteem and in Rosli et al. (2012) research results showed that subjects with high selfesteem perform better in the academic environment (p < 0.0005, r =0.32). The results of other research indicated that media multitasking was negatively correlated with academic performance, but not with selfesteem; the relationship between self-esteem and academic performance was reciprocal; and academic performance could mediate the relationship betweenmedia multitasking and self-esteem (Luo, Yeung, Li, 2020).

Positive effects on self-esteem were recorded as follows: crosscultural relations and teacher interest positively predicted academic self-concept and self-esteem (Oczlon, Bardach, Lüftenegger, 2021); self-esteem, goal-directedness components (mastery, approach performance, and avoidance performance), and academic achievement were correlated (p

<0.05) (Rahmani, 2011); social development goals influenced students with low self-esteem against negative emotions and amplified positive emotional experiences, in contrast, social avoidance goals were particularly detrimental for students with low self-esteem (Shim, Wang, Cassady, 2013).

Di Giunta et al. (2013) research showed how conscientiousness, openness, and self-esteem were positively correlated, with both traits and self-esteem increasing students' perceived academic self-efficacy, which in turn mediated the effect of conscientiousness and selfesteem on students. Self-esteem also fully mediates the relationship between social support and academic achievement and the relationship between social support and emotional exhaustion (Li et al., 2018) and mediates relationships between procrastination and well-being. Moreover, the indirect effect of procrastination on wellbeing by mediating self-esteem may vary with academic achievement (Erdinc and Murat, 2017). Students' cognitive abilities seem to have a direct influence on their academic performance. That is, those students who have better executive performance usually achieve better grades/grades. In addition, self-esteem seems to play a moderating role between cognitive skills and academic performance (Cid-Sillero, Pascual- Sagastizabal, Martínez-de-Morentin, 2020). There is also research that does not support the link between selfesteem and academic achievement: self-esteem is only weakly related to behaviour and objective outcomes such as academic achievement, physical attractiveness and popularity (Crocker, 2001) or Baumeister et al. (2003) who conclude that self-esteem - the global component of subsequent self-concept has no effect on academic performance/accomplishment (Zuffiano et al., 2013; Jenaabadi, 2014).

How does music help? Attending an instrumental music program increases the academic achievement of a student with special educational needs and self-esteem also changes positively (Surrency, 2001). The active involvement of music students in music making has led to the following findings: (1) music making can be realized as a musical act - it has allowed participants to deepen their musical knowledge and understanding; (2) music making can also be seen as a social act - where subjects felt they were active contributors to a

group outcome, developed a strong sense of belonging, gained popularity and made friends who shared the same concerns, enhancing social skills and building a strong sense of self-esteem and satisfaction and (3) music influences the self in terms of developing personal skills, facilitating students' personal identity and encouraging the development of self-actualization, self-confidence and intrinsic motivation (Kokotsaki and Hallam, 2007). The positive effect of music classes conducted in high schools on self-esteem, general selfesteem for younger subjects and academic self-esteem for older students is known (Rickard, et al., 2012). Do students who perform music perform better academically than others? Results from a 2013 research study confirmed this hypothesis: students who study music have better academic outcomes/grades/grades in all subjects (Cabanac et.al., 2013). The results of another research showed that piano instruction had a positive effect on subjects' self-esteem, but did not influencetheir academic achievement in mathematics and language as measured by standardized tests (Costa-Giomi, 2004). Another research makes an important point: averaging by academic achievement was significant only for academically gifted students, while averaging by academic engagement was significant only for artistically gifted students (Lee, Jones, Day, 2017).

There is a significant difference observed between self-esteem among male and female students (Ghasemzadeh et. al., 2012). Academic achievement and self-esteem did not have a significant positive correlation when taken together in male students and female students respectively. There was a significant correlation between self-esteem and academic achievement of male students, but there was no significant correlation between female students' self-esteem and their academic achievement (Khan, Mahmood, Zaib, 2019). Other research has also found that female participants had lower levels of self-esteem than male participants (Saadat, Ghasemzadeh, Soleimani, 2012; Araujo and Lagos, 2013; Rentzsch, Wenzler, Schütz, 2016; Brase & Dillon, 2022). However, there is also research to the contrary: female students' self- esteem is higher than that of male students (Jenaabadi, 2014); girls had significantly higher levels of achievement and expectations of success than their male peers (Skaalvik, 1990). If we refer to the gender perspective for musical success, a significant difference was found in favour of male students (Demirsöz, Kocabas, 2009). But, the results of other research showed significant differences (p < .01) in musical self-esteem for the gender factor - the mean score of females being higher (Kokotsaki and Hallam, 2007).

2. Methodology

The research aimed to examine the relationship between the selfesteem of music students and their academic and artistic performance, respectively, in the period before the Covid-19 pandemic and after the pandemic. The questionnaire survey was one of the methods used in the research, the second one was the psychological testing method The research instruments were: the questionnaire constructed by analyzing the results of a qualitative approach and the Rosenberg Self-Esteem Scale. For the construction of the first instrument, a focus group with experts in the field of music (teachers, prestigious performers) was conducted. The questionnaire had two dimensions: academic results and artistic results. The first dimension tracked academic results (average grade point average and satisfaction with it). The second dimension concerned: results at artistic events, such as international and national master classes, international and national prizes, international and national concerts, and study and practice mobility. The questionnaire was developed and validated specifically for this research (Cronbach's Alpha test value is .518, which indicates a medium consistency of the instrument used).

Data were collected from June-July 2019 and June-July 2022 respectively. Consent was obtained prior to the application of the instruments, with subjects being explained the purpose of the research, research methods and instruments, associated risks, and the rights they had as a research participant. Participants were assured of data confidentiality. On average, completion of the questionnaire and Rosenberg Scale took 10-15 minutes per participant.

The groups of participants had 72 subjects respectively 78 subjects, all of them being students and master students of the Faculty of Music of Transilvania University from Brasov - Romania. If we look at the first group of subjects from an age perspective, the majority of the subjects are aged between 21-25 years, more precisely 52 subjects (72.2%), followed by 13 subjects (18.1%) aged under 20 years; 4 subjects (5.6%) aged between 26-30 years and 3 subjects (4.2%) aged over 35 years. In terms of subjects' age, the second group had the majority of subjects aged between 21-25 years (64.1% - 50 subjects), followed by those aged under 20 years and over 35 years respectively (12 subjects - 15.4%) and finally those aged 26-30 years and 30-35 years respectively (2 subjects - 2.6%).

	Group 72	o 2019 - N-	/8 -		
Group analysis criteria	frequency- proven	frequency- proven	frequency- proven	trequency- proven	
Gender of subjects	Female	male	Female	male	

Family and growth Environment Job - related to music (singing/music teachers/at the Popular School of Arts, employees of the Opera/opera theatres, orchestras)	45-62.5% Urban 47-65.3% From 23-32.9%	rural 25-34.7% nu 49-68.1%	50-64.1% Urban 50-64.1% From 26-33.3%	rural 28-35.9% Nu 52-66.7%
Marital status	Single	married	Single	Married
	69-95.8%	3-4.2%	68-87.2%	10-12.8%

Table 1. Characterization of subject groups

Of those who work, in the case of the first group, most (9 subjects - 12.5%) have between 1 and 3 years of working experience, followed by 6 subjects (8.3%) with less than one year of experience, between 4 and 6 years of experience and only one subject (1.4%) with more than 20 years of experience. The situation is different for the second group: most of them, 14 subjects

- 17.9%, have been working for 1-3 years, followed by those with more than 20 years (8

- subjects 10.3%), those with less than 1 year (7 subjects - 9%), those with 4-6 years and 16-20 years (2 subjects - 2.6%) and finally those with 7-10 years (1 subject - 1.3%). If we look from the perspective of place of work, for the first group, most of those working, 6 subjects (8.3%) are teachers at music high schools, 4 subjects (5.6%) are teachers at music school (grades I-VIII), 3 subjects (4.2%) play in a band in restaurants/bars and 2 subjects (2.8%) are employed at the opera or at the Folk Art School. For the second group, most of those working, 14 subjects - 18.2% are music/singing teachers at general schools/music high schools/afterschools/Popular School of Arts, then 9 subjects - 11.5% are not working in music, 7 subjects (9%) are playing in opera houses/radio orchestra and 5 subjects (6.4%) are playing in a band in restaurants/bars.

3. Results

We begin the investigation of the research with this objective: "to analyze the relationship between the level of self-esteem and academic and artistic results in music students and this includes, master program students. If in 2019 it is found that there are Spearman correlations, of medium value, between self-esteem and academic results obtained (see, Ghasemzadeh, et. al., 2012; Okoye, Onokpaunu, 2020), in the year 2022, things changed and not in a positive way. Thus, in the year 2019, between self- esteem and academic results there was a positive correlation with a mean value of, .560 with p- 0.01, and in the year 2022 there is a positive but, significant correlation with a much lower value, .261 with p-0.05. The same decrease is recorded for the correlation between self-esteem and artistic achievement. This in 2019 had a mean value of .567** with p-0.01 and in 2022, the correlation is insignificant with a value of .136. Between academic and artistic results, in the year 2019 there is a positive correlation, with a mean value of, .583** with p-0.01 (Cabanac et.al., 2013). In the year 2022, the correlation remains positive but with a halved value, .258 with p-0.05. We can affirm that the Covid-19 pandemic was a factor that hindered the artistic development of the students of the Faculty of Music.

Referring to the academic results (average of the last semester), we note that they increased very little in 2022 compared to 2019. Thus if we look at the first range of averages - between

9.50 - 10.00 - they increased slightly, from 31.9% (23 students) in 2019, to 32.1% (25 students) in 2022; for the second range of averages - 9.49 - 9.00 - we observe the same slight increase, from 22.2% (16 students) to 23.1% (18 students); also a slight increase was recorded for the range of averages 8.50 - 8.99, from 16.7% (12 students) to 20.5% (16 students) respectively the range of averages 8.00 - 8.49, from 16.7% (12 students) to 17.9% (14 students). Under these conditions it was expected that the last range, the one with averages below 8.00, would show adecrease, i.e. from 12.5% (9 subjects) in 2019 to 6.4% (5 subjects) in 2022.

Satisfaction with academic results is generally high for both years surveyed. The degree of satisfaction with academic results is of course high and very high for students with good and very good academic results (averages between 9.00-10.00), there are however 3 subjects (4.17%) of those with results between 9.00-9.49 who are slightly dissatisfied, in 2019 and in 2022, only one is dissatisfied (1.28%). Interestingly, many of the students with poor academic results, below 8.00 (66% in 2019 and 60% in 2022) are satisfied with their results. Could we be talking about a false self-sufficiency?

When it comes to self-assessment of academic performance, only 9 out of 72 subjects (12.51%)say that their academic performance is very good for 2019. The situation remains somewhat the same for the year 2022, when 12 subjects (15.38%) state that their academic performance is very good. For the year 2019, demanding are the 2 subjects (2.78%) with academic performance between 9.00-9.49 who self-assess their performance as not very good. In the year 2022, we did not record situations similar to the one presented above. At the opposite pole, in 2019, students with academic results below 8.49 (15 subjects - 20.83%) self-assess themselves as good, only 1 student (1.39%) self-assess themselves as not very good and 1 subject (1.39%) as poor. For the year 2022, 5 students (6.41%) of those with academic results below 8.49, self-assess them as

less good (2.56% - 2 students) and poor (1.28% - 1 student). Shall we raise an unrealistic self-assessment of the latter?

Looking at the mean values within artistic outcomes, we find that they have improved slightly for all aspects investigated except for practice mobilities. A possible explanation could be that various competitions, master classes could also be organized online if physically they could not but practice mobilities less so. From the table below (Table 2), looking analytically we observe that the highest average was (2019) and is (2022) recorded by national concerts: 2.33 with a standard deviation of 0.277 respectively, 2.83 with a standard deviation of 2.698. If in 2019 the next highest value was held by national master class attendance: 1.70 with a standard deviation of 0.143, in 2022 national awards are next highest with an average of 1.91 and a standard deviation of 2.261. Again there is a reversal, in 2019 the national awards follow with an average of 1.69 and a standard deviation of 0.277, in 2022 the national master class participations are next: average of 1.73 with a standard deviation of 1.306. The lowest mean values are recorded by international awards 1.08 with a standard deviation of 0.043 and study mobility with a meanof 1.02 and a standard deviation of 0.027, for 2019. For the year 2022, study mobility (mean1.11 and standard deviation .644) and international awards (mean 1.10 and standard deviation .444) are at the bottom.

N 0.	ACTIVI TIES	M ea n 20 19	Std. devia on	20 22	Std. Devi ation	
1	International	1.27	.086	1.39	.944	
2	Master Class Nationa l master class	1.70	.143	1.73	1.306	
	particip					
3	ation International Awards	1.08	.043	1.10	.444	
4	National Awards	1.69	.205	1.91	2.261	
4 5	International concerts	1.36	.124	1.53	1.202	
6	National concerts	2.33	.277	2.83	2.698	
7	Study mobility	1.02	.027	1.11	.644	
8	Practical mobility	1.41	.147	1.19	.883	
Table	e 2. Mean	values	for	students'	artistic	results

A look at the relationship between self-esteem and academic results (see Table 3) leads us to state: most subjects with medium and high selfesteem place themselves with academic results in the range of grades 9.00 and 10 (26 subjects - 35.88% have medium self-esteem, respectively 3 subjects - 4.14% have high self-esteem - year 2019). The situation is maintained in the same parameters for the year 2022 (24 subjects -30.76% have medium self-esteem, respectively 4 subjects - 5.12% have high self-esteem). Only 10 subjects (13.80%) have low self-esteem level, they have school results above 9.00 - year 2019, respectively 2 subjects (2.56%) have low self-esteem level, they have school results above 9.00. The research was continued, comparing self-esteem and academic results of music students from a gender perspective. Thus, for the year 2019, girls are better distributed in the range of grades 9.50-10: 28.89% (medium level of self-esteem), only 4.44% of them having high level self-esteem and 4.44% having low level self- esteem. On the same 9.50-10 score range, boys score almost 10% lower, i.e. 18.5% are placed at the medium level and 3.7% at the high level of self-esteem, with no value for the low level of self-esteem (see Table 2). In the year 2022, the situation changes. Boys are better distributed across the 9.50-10 score range: 28.57% (medium level of self-esteem), with only 3.57% of them having high level self-esteem and none having low level. On the same 9.50-10 score range, girls score almost 9% lower, i.e. 20% are placed at the medium level and 4% at the high level of self-esteem respectively, 8% at the low level of self-esteem.

	Conden of			2019 esteei	- Self- n	2022 - Self- esteem		
Gender of subjects		ove r 36	betwe en 30- 36	betwe en 13	over 36	betwe en 30- 36	betwe en 13	
					- 29 *			- 29 *
		betwe en 9,50 -	4.44 %	28.89 %	4.44%	4%	20%	8%
		10 betwe en 9,00 -	0	11.11 %	13.33%	0%	8%	16%
Fema le	Acade mic results	9,49 Betwe en 8,50 -	0	11.11 %	4.44%	2%	16%	10%

		8,99					I	
		betwe en 8,00 - 8,49	0	0	13.33%	2%	4%	4%
			0	2.22%	6.67%	0%	0	6%
	Total		4.44	53.33	42.21%	8%	48%	44%
		betwe en 9,50 - 10	% 3.7%	% 18.5%	0	3.57 %	28.57 %	0%
		betwe en 9,00 -	0	11.1%	7.4%	3.57 %	7.14%	10.71 %
Male	Academ ic results	9,49 Betwe en 8,50 - 8,99	0	11.1%	7.4%	0%	7.14%	0%
		betwe en 8,00 -	0	11.1%	11.1%	0%	7.14%	0%
			0	0	18.5%	0%	21.42	10.71
	Total	8,00	3,7	51.8%	44.4%	7.14	% 71.41	% 21.42
		betwe	% 4.14 %	24.84 %	2.76%	% 3.84 %	% 23.07 %	% 5.12%
		en 9,00 -	0	11.04 %	11.04%	1.28 %	7.69%	14.10 %
Total	Acade mic results	9,49 Betwe en 8,50 -	0	11.04 %	5.52%	1.28 %	12.82 %	6.41%
		8,99 betwe en 8,00 -	0	4.14%	12.42%	1.28 %	10.25 %	6.41%
		8,49 under 8,00	0	1.38%	11.04%	0%	0%	6.41%

Journal Plus Education	Vol. XXXIV No.2/ NOVEMBER, 2023	p.43-62
Total	4.14 52.44 42.78% 7.68 53.	.83 38.45

Table 3. Academic outcomes - self-esteem, gender perspective*-note that on the 0-12 range of self-esteem there were no subjects

For 2019, the Spearman correlation calculated between self-esteem level and academic achievement is a significantly positive one of medium level, for girls, .541** with p-0.01 and for boys it is a high correlation, exceeding that of girls being, .622** with p-0.01. For the year 2022, the Spearman correlation value is a significantly positive medium level, for boys .451* with p-0.05 while for decreased, becoming a non-significant correlation, r- .179 (see Saadat, Ghasemzadeh, Soleimani, 2012; Araujo and Lagos, 2013; Rentzsch, Wenzler, Schütz, 2016; Brase and Dillon, 2022).

If we look at artistic outcomes and self-esteem (See Table 4), we can see how high and medium levels of self-esteem record the highest values of artistic outcomes, for both years investigated: 56.58% - 41 subjects (2019), respectively 61.44% - 48 subjects (2022). For the year 2019, selfesteem correlates significantly positively with artistic outcomes: positive, medium-level Spearman correlation with a .567** value at a p-0.01, but this is not repeated in 2022. Comparing girls and boys, we observe that in 2019, the results are significantly in favor of girls for the three levels of self-esteem (see Table 3). For the year 2022, the situation changes in favor of boys. For the year 2019, the Spearman correlation calculated between the level of self-esteem and artistic results is a positive one, for girls, being a medium level .524** with p- 0.01 and for boys it is a correlation that exceeds the medium level and exceeds that of girls being, .627** with p-0.01. For the year 2022, the correlations between the same variables are insignificant.

		ove r 36	betwee n 30- 36	betwee n 13- 29	over 36	betwee n 30- 36	betwee n 13- 29
	201-300 awards	0	1s 2.22%	0	0	2s2%	0
	101-200 awards		2s 4.44%	0	0	4s8%	0
Awar awards	76-100	0		1s 2.22%	0	2s4	2s4%
ds awardsFemale		2s 4.44%	0	0	0	0	0
awards	1-5	0	1s2.22	2s 4.44%	0	02s4%	4s8%
	awards	0	17s	4s	0	5s10%	4s8%

		no		37.74%	8.88%			
	Total	prize	0	2s 4.44%	12s 26.64%	4s8%	9s18%	12s24%
	Totai	76-100 awards	2s 4.44	24s 53.28%	19s 42.18%	4s8%	24s 48%	22s 44%
Awar	26-50 awards		%					
Awar ds	11-25 awards		0	1s 3.7%	0	0	2s-7.14%	0
Male awards	score	6-10	0	1s 3.7%	0	0	1s 3.57%	0
awarus		1-5 awards no prize	0	3s 11.1%	0	0	2s 7.14%	0
	Total	201-300	0	1s 3.7%	0	0	2s 7.14%	0
		awards 101-200	0	6s 22.2%	1s 3.7%	0	9s 32.13%	2s 7.14%
		awards 76-100 awards	1	2s 7.4%	11s 40.7%	2s - 7.14 %	2s 7.14%	6s 21.42%
Total	Awar ds score	51-75 awards 26-50 awards 11-25	1s 3.7%	14s 51.8%	12s 44.4%	2s 7.14 %	18s 64.26%	8s 28.56%
		awards6- 10	0	1s 1.38%	0	0	2s 2.56%	0
		awards 1-5 awards	0	2s 2.76%	0	0	4s 5.12%	0
		no prize	0	2s 2.76%	1s 1.38%	0	4s 5.12%	2s 2.56%
	Total		2 0	0 1s	0 0	0 0	0 1s	0 0
			0	1.38% 3s	0	0	1.28% 2s	0
			0	4.14% 2s	2s	0	2.56% 4s	4s
			0	2.76% 23s	2.76% 5s	0	5.12% 14s	5.12% 6s
			1s 1.38%	31.74% 4s 5.52%	6.9% 23s 31.74%	6s	17.92% 11s 14.08%	7.68% 18s 23.04%
			3s 4.14 %	38s 52.44%	31s 42.78%	6s 7.68 %	42s	30s 38.40%

 Table 4. Artistic achievement score (awards) - self-esteem, gender perspective

For the year of 2019, the forms of artistic achievement and self-esteem correlates significantly positively, on average levels with: national master classes $(.577^{**})$, international awards $(.402^{**})$ and national awards $(.434^{**})$. For 2022, there is no significant correlation. For the year 2019, the presence of awards in the independent samples t-test obtained: t = -

1.761, p = .043. The significance threshold is less than 0.05 which means that the difference is statistically significant. So, there are gender differences in the presence of awards (the mean of boys exceeds that of girls, 1.51 versus 1.31) (see, Demirsöz, Kocabaş, 2009). For the year 2022, the number of awards in the t-test for independent samples had the value t=-0.828, p=0.016. The significance threshold being less than 0.05 means that the difference is statistically significant. So, there are gender differences in the number of awards (boys' mean exceeds girls' mean, 7.67 versus 7.22).

If we also extend the analysis between academic and artistic results, for 2019, within the two groups, girls and boys, it is observed that girls with academic results above 9.00 achieve more artistic results, compared to their male peers. Of the girls with grades above 9.00, more than half, 25 girls (55.25%) report artistic results compared to 33.33% (9 subjects) of the boys with grades above 9.00 (see Fig. 1 and Fig.2).

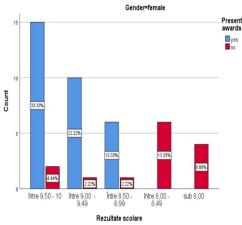


Fig. 1 Relationship between academic results and artistic results, female gender, 2019

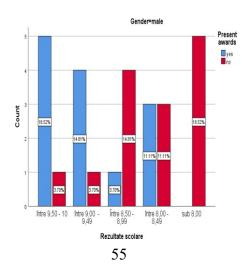


Fig. 2 Relationship between academic results and artistic results, male gender, 2019

If we look at the same situation but for the year 2022, we see that the percentages are equalised, with both girls and boys registering approximately the same percentages: 32% - girls and 32.14% - boys (see Fig. 3 and 4).

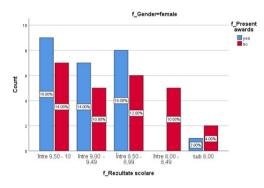


Fig. 3 Relationship between academic results and artistic results, female gender, 2019

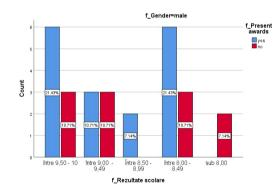


Fig. 4 Relationship between academic results and artistic results, male gender, 2022

4. Conclusions

The research aimed to: analyze the relationship between the level of self-esteem and academic and artistic performance in music students and master students. From the results obtained, if in the year 2019 it was found that there was a Spearman correlation, of medium value, between self-esteem and academic results (see, Ghasemzadeh, et. al.,

2012; Okoye, Onokpaunu, 2020) obtained, in the year 2022, things changed and not in a positive way. Thus, in the year 2019, between self-esteem and academic results there was a positive correlation with a mean value of, .560 with p-0.01, and in the year 2022 there is a positive but, significant correlation with a much lower value, .261 with p-0.05. The same decrease was seen in the correlation between self-esteem and artistic achievement. This in 2019 had a mean value of .567** with p-0.01 and in 2022, the correlation becomes insignificant with a value of .136. Between academic and artistic results, in the year 2019 there is a positive correlation (see, Cabanac et.al., 2013), with a mean value of, .583** with p- 0.01. In the year 2022, the correlation remains positive but with a halved value, .258 with p-0.05. We can affirm that the Covid-19 pandemic was a factor that hindered the artistic development of the students of the Faculty of Music.

For 2019, the Spearman correlation calculated between self-esteem level and academic achievement is a significantly positive one of medium level, for girls, .541** with p-0.01 and for boys it is a high correlation, exceeding that of girls being, .622** with p-0.01. For the year 2022, the Spearman correlation value is a significantly positive medium level, for boys .451* with p- 0.05 while for decreased, becoming a non-significant correlation, r-.179. For the year 2022, the Spearman correlation value is a significantly positive one of medium level, for boys .451* with p- 0.05 (see, Saadat, Ghasemzadeh, Soleimani, 2012; Araujo and Lagos, 2013; Rentzsch, Wenzler, Schütz, 2016; Brase and Dillon, 2022) while for decreased, becoming a nonsignificant correlation, r- .179. For the year 2019, self-esteem correlates significantly positively with artistic achievement: positive, medium-level Spearman correlation with a value of .567** at a p-0.01, but this is not repeated in 2022. Comparing girls and boys, we observe that in 2019, the results are significantly in favour of girls for the three levels of self-esteem. For the year 2022, the situation changes in favour of boys. For the year 2019, the Spearman correlation calculated between the level of self- esteem and artistic results is a positive one, for girls, being a medium level .524** with p-0.01 and for boys it is a correlation that exceeds the medium level and exceeds that of girls being, .627** with p-0.01 (see, Demirsöz, Kocabaş, 2009). For the year 2022, the correlations between the same variables are insignificant. For the year 2019, the presence of awards in the independent samples t-test obtained: t = -1.761, p = 0.043. The significance threshold is less than 0.05 which means that the difference is statistically significant. So, there are gender differences in the presence of awards (boys' mean exceeds that of girls, 1.51 versus 1.31). For the year 2022, the number of awards in the independent samples ttest had a value of t=-0.828, p=0.016. The significance threshold being less than 0.05 means that the difference is statistically significant. So, there are gender differences in the number of awards (boys' mean exceeds girls' mean, 7.67 versus 7.22). The results provide a better understanding of the self-esteem factor that has a significant effect on students' academic and artistic achievement. It can be recommended among other things that Music faculty management together with psychological counsellors should design and run flexible programs for students' self-esteem awareness and improvement.

Refrences:

- Araujo, P., Lagos, S. (2013) Self-esteem, education, and wages revisited Journal of Economic Psychology 34, 120-132. DOI: https://doi.org/10.1016/j.joep.2012.12.001
- Baumeister, R., Campbell, J.D., Krueger, J., Vohs, K. (2003) Does High Self-Esteem Cause Better Performance, Interpersonal Success, Happiness, or Healthier Lifestyles? Psychological Science in the Public Interest 4 (1), 1-44. DOI: 10.1111/1529-1006.01431
- Brase, G.L., Dillon, M.H. (2022). Digging deeper into the relationship between self-esteem and mate value. Personality and Individual Differences 185, 111219. DOI: 10.1016/j.paid.2021.111219
- Cabanac, A., Perlovsky, L., Bonniot-Cabanac, M.C., Cabanac, M. (2013) Music and academic performance. Behavioural Brain Research 256, 257-260. DOI: 10.1016/j.bbr.2013.08.023
- Cid-Sillero, S., Pascual-Sagastizabal, E., Martínez-de-Morentin, J.-I. (2020). Influence of self- esteem and attention on the academic performance of ESO and FPB studentsInfluence of self- esteem and attention on the academic performance of ESO and FPB students. Revista de Psicodidáctica (English ed.) 25 (1), 59-67. DOI: https://doi.org/10.1016/j.psicoe.2019.10.001
- Costa-Giomi, E. (2004) Effects of Three Years of Piano Instruction on Children's Academic Achievement, School Performance and Self-Esteem. Psychology of Music 32 (2), 139-152. DOI: https://doi.org/10.1177/0305735604041491
- Crocker, J. (2001) Self-esteem in Adulthood. International Encyclopedia of the Social & Behavioral Sciences, 13822-13826. eBook ISBN: 9780080548050
- Demirsöz, E.S., Kocabaş, A. (2009) The evaluation of the music success of classroom teacher candidates from the perspective of different variables. Procedia - Social and Behavioral Sciences 1 (1), 1295-1301. DOI: https://doi.org/10.1016/j.sbspro.2009.01.229

- Di Giunta, L., Alessandri, G., Gerbino, M., Luengo Kanacri, P., Zuffiano, A., Caprara, G.V. (2013). The determinants of scholastic achievement: The contribution of personality traits, self- esteem, and academic self-efficacy. Learning and Individual Differences 27, 102-108. DOI: https://doi.org/10.1016/j.lindif.2013.07.006
- Erdinç, D., Murat, B. (2017). Procrastination, Self-esteem, Academic Performance, and Well- being: A Moderated Mediation Model. International Journal of Educational Psychology 6 (2), 97-119. DOI: http://dx.doi.org/10.17583/ijep.2017.2584
- Ghasemzadeh, A., Saadat, M., Mazaheri, E., Karami, S. (2012). Selfesteem in Iranian university student and it's relationship with academic achievement. European Psychiatry 27 (1), 1. DOI: https://doi.org/10.1016/S0924-9338(12)75023-X
- Hepper, E.G., (2016). Self-Esteem. Encyclopedia of Mental Health (Second Edition), 80-91. Academic Press. DOI: 10.1016/B978-0-12-397045-9.00076-8
- Jenaabadi, H. (2014) Studying the Relation Between Emotional Intelligence and Self Esteem with Academic Achievement. Procedia - Social and Behavioral Sciences 114, 203-206. DOI: https://doi.org/10.1016/j.sbspro.2013.12.685
- Jordan, C.H., Zeigler-Hill, V., Cameron, J.J. (2015). Self-Esteem. International Encyclopedia of the Social & Behavioral Sciences (Second Edition), 522-528. eBook ISBN: 9780080970875
- Khan, I., Mahmood, A., Zaib, U. (2019). Interplay of self-esteem with the academic achievements between male and female secondary school students. Journal of Human Behavior in the Social Environment 29 (8), 971-978. DOI: 10.1080/10911359.2019.1611517
- Kokotsaki, D., Hallam, S. (2007) Higher education music students' perceptions of the benefits of participatory music making. Music Education Research 9 (1), 93-109. DOI: https://doi.org/10.1080/14613800601127577
- Lee, K.M., Jones, M.K., Day, S.X. (2017). The impact of academic competency teasing and self-concept on academic and psychological outcomes among gifted high school students. Learning and Individual Differences 56, 151-158. DOI: https://doi.org/10.1016/j.lindif.2016.10.020
- Li, J., Han, X., Wang W., Sun, G., Cheng, Z. (2018) How social support influences university students' academic achievement and emotional exhaustion: The mediating role of self-esteem. Learning and Individual Differences 61, 120-126. DOI: https://doi.org/10.1016/j.lindif.2017.11.016

p.43-62

- Luo, J., Yeung, P., Li, H. (2020). The relationship among media multitasking, academic performance and self-esteem in Chinese adolescents: The cross-lagged panel and mediation analyses. Children and Youth Services Review 117, 105308. DOI: 10.1016/j.childyouth.2020.105308
- Madsen, O.J. (2014). Self Esteem. Encyclopedia of Critical Psychology. Springer New York Heidelberg Dordrecht London Library of Congress. DOI 10.1007/978-1-4614-5583-7
- Marsh, H.W., Craven, R.G. (2006). Reciprocal Effects of Self-Concept and Performance From a Multidimensional Perspective: Beyond Seductive Pleasure and Unidimensional Perspectives. Sage Journal 1 (2), 133-163. DOI: 10.1111/j.1745-6916.2006.00010.x
- Moyano, N., Quílez-Robres, A., Pascual, A. C. (2020). Self-Esteem and Motivation for Learning in Achievement: The Mediating Role of Reasoning and Verbal Fluency. Sustainability 12, 5768; DOI:10.3390/su12145768
- Oczlon,S., Bardach,L., Lüftenegger, M. (2021). Immigrant adolescents' perceptions of cultural pluralism climate: Relations to self-esteem, academic self-concept, achievement, and discrimination. New Directions for Child and Adolescent Development Volume 2021 (177) 51-75. DOI: https://doi.org/10.1002/cad.20412
- Okoye, K., Onokpaunu, M. (2020) Relationship between Self-Esteem, Academic Procrastination and Test Anxiety with Academic Achievement of Post Graduate Diploma in
- Education (PGDE) Students. International Scholars Journal of Arts and Social Science Research 3 (1), 37-47. DOI: https://doi.org/10.2705/isjassr.v2i3.26
- Osborne, J.W. (1995). A look at the underlying assumptions of the disidentification hypothesis, Personality and Social Psychology Bulletin 21 (5), 449-455. DOI: https://doi.org/10.1177/0146167295215003
- Pullmann, H., Allik, J. (2008). Relations of academic and general selfesteem to school achievement. Personality and Individual Differences 45 (6), 559-564. DOI: https://doi.org/10.1016/j.paid.2008.06.017
- Rahmani, P. (2011). The relationship between self-esteem, achievement goals and academic achievement among primary school students. Procedia - Social and Behavioral Sciences 29, 803- 808. DOI: https://doi.org/10.1016/j.sbspro.2011.11.308
- Rentzsch, K., Wenzler, M.P., Schütz, A. (2016). The structure of multidimensional self-esteem across age and gender.

Personality and Individual Differences 88, 139-147. DOI: https://doi.org/10.1016/j.paid.2015.09.012

- Rickard, N.S., Appelman, P., James, R., Murphy, F., Gill, A., Bambrick, C. (2012). Orchestrating life skills: The effect of increased school-based music classes on children's social competence and self-esteem. International Journal of Music Educationm 31 (3), 292-309. DOI:10.1177/0255761411434824
- Rosenberg, M. (1965). Society and the adolescent self-image. Princeton, NJ: Princeton University Press. https://doi.org/10.1016/j.paid.2015.09.012
- Rosli, Y., Othman, H., Ishak, I., Lubis, S.H., Mohd.Saat, N.Z., Omar, B. (2012). Self-esteem and Academic Performance Relationship Amongst the Second Year Undergraduate Students of Universiti Kebangsaan Malaysia, Kuala Lumpur Campus. Procedia Social and Behavioral Sciences 60, 582-589. DOI: https://doi.org/10.1016/j.sbspro.2012.09.426
- Ross, C.E., Broh, B.A. (2000). The roles of self-esteem and the sense of personal control in the academic achievement process. Sociology of Education 73 (4) 270-284. DOI: http://dx.doi.org/10.2307/2673234
- Saadat, M., Ghasemzadeh, A., Soleimani, M. (2012). Self-esteem in Iranian university students and its relationship with academic achievement. Procedia - Social and Behavioral Sciences 31, 10-14. DOI: https://doi.org/10.1016/j.sbspro.2011.12.007
- Shim S.S., Wang, C., Cassady, J.C. (2013) Emotional well-being: The role of social achievement goals and self-esteem. Personality and Individual Differences. 55 (7), 840-845. 10.1016/j.paid.2013.07.004
- Skaalvik, E. (1990). Gender differences in general academic selfesteem and in success expectations on defined academic problems. Journal of Educational Psychology, 82 (3), 593-598. DOI: https://doi.org/10.1037/0022-0663.82.3.593
- Surrency, T.E. (2001) The effect of music in education on self-esteem and academic achievement in students with special needs. Theses and Dissertations.
- Tafarodi, R.W., Swann Jr., W.B. (2001) Two-dimensional self-esteem: theory and measurement. Personality and Individual Differences 31 (5), 653-673. DOI: https://doi.org/10.1016/S0191-8869(00)00169-0
- Trautwein, U., Lüdtke, O., Köller, O., & Baumert, J. (2006). Selfesteem, academic self- concept, and achievement: How the learning environment moderates the dynamics of self-concept. Journal of Personality and Social Psychology, 90 (2), 334-349.

DOI: 10.1037/0022-3514.90.2.334 Vaughan-Johnston, T.I., Jacobson, J.A. (2021). Naïve beliefs about self-esteem's importance.

- Personality and Individual Differences 173, 110635. DOI: https://doi.org/10.1016/j.paid.2021.110635
- Zoller Booth, M., Gerard, J.M. (2011). Self-esteem and academic achievement: a comparative study of adolescent students in England and the United States. Compare: A Journal of Comparative and International Education 41 (5), 629-648. DOI: https://doi.org/10.1016/j.learninstruc.2021.101467
- Zuffianò, A., Alessandri, G., Gerbino, M., Luengo Kanacri, B.P., Di Giunta, L., M. Milioni, M., Vittorio Caprara, G. (2013).
 Academic achievement: The unique contribution of self-efficacy beliefs in self-regulated learning beyond intelligence, personality traits, and self- esteem. Learning and Individual Differences 23, 158-162. DOI: https://doi.org/10.1016/j.lindif.2012.07.010.